



CATALOG GARAGE AND OUTDOOR COMFORT



COUNTER TOP




Sandwich Panel Anit-Corrosion

#304 Stainless Steel Anti-Scratch 6mm or 10mm Thickness

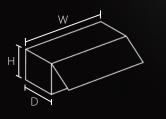
*Could be

Assembly Variation



2200mm × 550mm × 1900mm 2200mm × 550mm × 2300mm 2200mm × 550mm × 2300mm





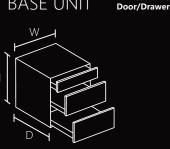
Min.680mm Min.330mm W Min.300mm

ROLLER SHUTTER



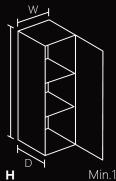
Min.500mm Н D Min.450mm W Customzied

BASE UNIT



Min. 680mm Min. 550mm Min. 300mm

TALL UNIT



D

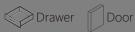
W

Min.1520mm Min.550mm Min.400mm





System





200/250mm

- **W** 200/250mm
- **D** 650mm
- **H** 800mm





600mm

- **W** 600mm
- **D** 650mm
- **H** 800mm









20mm SLATE PLANE for Counter Top



800mm

- **W** 800mm
- **D** 650mm
- **H** 660mm



900mm

- **W** 900mm
- **D** 650mm
- **H** 800mm







6mm SLATE PLANE for Door





BLUE



Kitchenware Accessories



STAINLESS STEEL **PULL-OUT FAUCET**



CUTLERY TRAY



STAINLESS STEEL **SINK**



NAPOLEON (CANADA) **BBQ GRILL**

Optional Accessories



PROPANE GAS SLIDE

For 600/900mm Cabinet



#304 STAINLESS STEEL PULL-OUT BASKET For 200/ 250mm

Cabinet



ALUMINIUM EXTENSION TABLE

For 900mm Cabinet



